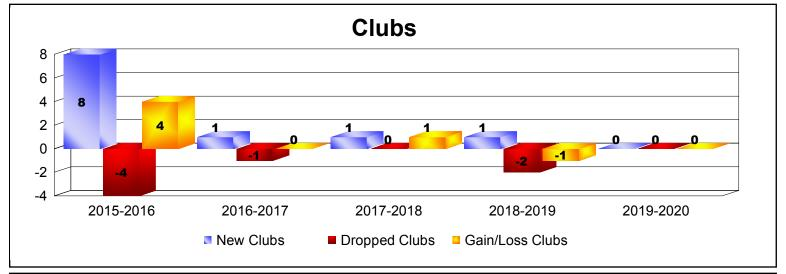
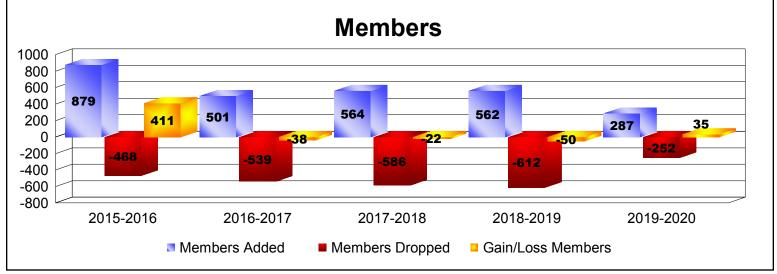
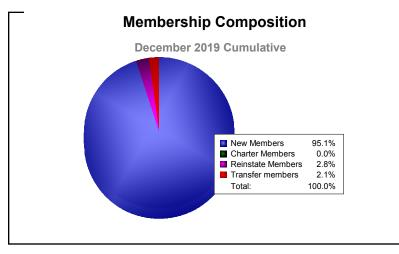
District 356 D

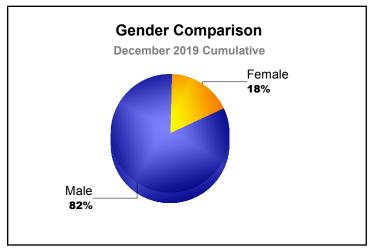
As of December 2019 Cumulative

Year	New Clubs	Dropped Clubs	Gain/ Loss Clubs	New Members	Charter Members	Reinstate Members	Transfer Members	Total Member Added	Total Members Dropped	Gain/ Loss Members
2015-2016	8	-4	4	535	328	14	2	879	-468	411
2016-2017	1	-1	0	439	46	8	8	501	-539	-38
2017-2018	1	0	1	494	57	11	2	564	-586	-22
2018-2019	1	-2	-1	512	31	16	3	562	-612	-50
2019-2020	0	0	0	273	0	8	6	287	-252	35
Average	2	-1	1	451	92	11	4	559	-491	67









MBR0065 Page 1 of 1 1/6/2020 4:34:04AM